



SIGNIFICANT DEPARTMENTAL ACTIONS

Incidents of interest in March include 68 arrests, 441 traffic stops, 29 drug related charges, 144 traffic citations, and 15 arrests for driving under the influence.

The Isle of Palms Police Department has one officer participating in the FBI Joint Terrorism Task Force.

ACTIVITY SUMMARY	MAR	YTD	MAR	YTD	
ACTIVITY SOMMANY	2024	2024	2023	2023	
Calls for Service	952	2510	983	2410	
Incident Reports	140	309	88	216	
Traffic Collisions	3	11	8	14	
Traffic Stops	441	1254	331	1002	
Bicycle Stops	2	3	0	0	
Golf Cart Stops	7	8	6	12	
Marine Calls for Service	2	2	1	3	
Arrests	68	162	46	122	
State Law Violations	198	491	127	370	
City Ordinance Violations	14	38	19	33	
Warning Citations	306	866	228	720	
Parking Citations	734	803	150	257	
Isle of Palms Warrants Served	11	25	13	26	
Criminal Investigations-Cases Opened	9	22	11	23	
Criminal Investigations-Cases Closed	3	7	4	6	
Training Hours	141	413	283	1517	
Coyote Sightings	2	4	4	16	
Beach Wheel Chairs Issued	7	7	0	2	
REPORTS BY OFFENSE TYPES	MA	RCH	Y	ſD	
	20	24	20	24	
DUI	17		34		
Other Alcohol Offense	14		25		
Arson/Suspicious Fire	0		0		
Rape/Sexual Assault	0		0		
Assault	4		9		
Indecent Exposure	0		0		
Harassment	0		2		
Drug Incident	43		85		
Homicide (Manslaughter	0		0		
Homicide/Manslaughter	I `	,		105	
Traffic		1	10	05	
·	3			05 4	
Traffic	3	1	4		
Traffic DUS	3 1	1 7	4	4	
Traffic DUS Robbery	3 1	1 7)	4	4	
Traffic DUS Robbery Burglary	3 1 (1 7)	4 (2	4) 1	
Traffic DUS Robbery Burglary Theft from Motor Vehicle	3 1 (1 7) l	(4)	
Traffic DUS Robbery Burglary Theft from Motor Vehicle Motor Vehicle Theft	3 1 (7) l	(4 0 1 1 0 0 0 0 0 0 0 0 0 0 0 0 0 0 0 0	
Traffic DUS Robbery Burglary Theft from Motor Vehicle Motor Vehicle Theft Larceny	3 1 ((((((((((((((((((1 7 0 1 0	(4 D D D D D	
Traffic DUS Robbery Burglary Theft from Motor Vehicle Motor Vehicle Theft Larceny Fraud	33 11 ((1 7 0 1 0 0 0 5 3	(4 D D D D D 3 3	
Traffic DUS Robbery Burglary Theft from Motor Vehicle Motor Vehicle Theft Larceny Fraud Suicide (Actual or Attempted)	33 11 ((1 7 0 1 0 0 0 5 3 0	4 (((((((((((((((((((4 0 1 0 0 0 3 3 3	
Traffic DUS Robbery Burglary Theft from Motor Vehicle Motor Vehicle Theft Larceny Fraud Suicide (Actual or Attempted) Vandalism	33 11 (() () () () () () () () () () () () ()	1 7 0 1 0 0 5 3 0	4 (((((((((((((((((((4 0 1 0 0 0 3 3 3 0	

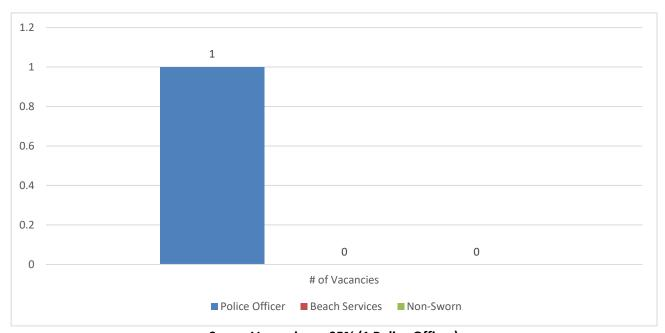
CHARGES	MAR	YTD	MAR	YTD
CHARGES	2024	2024	2023	2023
Attempted Murder	0	0	0	0
Assault	2	2	2	7
Domestic Violence	0	2	0	1
Public Disorderly	1	2	1	4
Burglary	0	0	1	1
Possession of Stolen Vehicle	0	0	0	0
Grand Larceny	0	0	0	0
All Other Larceny	0	0	1	2
Fraud	0	2	1	1
Gun Violation	1	4	1	5
Drug Violations/Sale/Manufacture/	7	10	4	8
Distribution/Etc.		10	4	•
Possession of Controlled Substance	1	1	1	1
Other Drug Possession Methamphetamine/	1	2	0	2
Cocaine/Cocaine Base/Ecstasy/MDMA/Etc.				_
Simple Possession of Marijuana/Possession 1 oz. or less	15	31	8	23
Drug Equipment Violation	5	14	4	10
Vandalism/Damage to Property	0	0	0	1
Driving Under Suspension	18	45	14	31
Driving Under Influence	15	32	10	29
	21	33	8	23
Other Alcohol Violation	14	42	13	61
Speeding				
Other Traffic Related	111	293	66	179
Golf Cart Violation	1	2	0	1
Moped Violation	0	0	0	0
Marine Violation	0	0	0	0
Resisting/Hindering/Assaulting Public Official or Police Officer	0	0	2	3
False Information to Police	0	0	1	1
Failure to Stop for Police/Evade/Elude	0	2	0	0
Animal Violation	2	7	2	2
Noise Violation	1	1	0	0
	1	2	2	2
Littering	0	0	0	0
Indecent Exposure	4			
Business License		20	1	14
All Other Charges	2	5	16	17
TOTAL	223	554	159	429

1





Police Department Vacancies

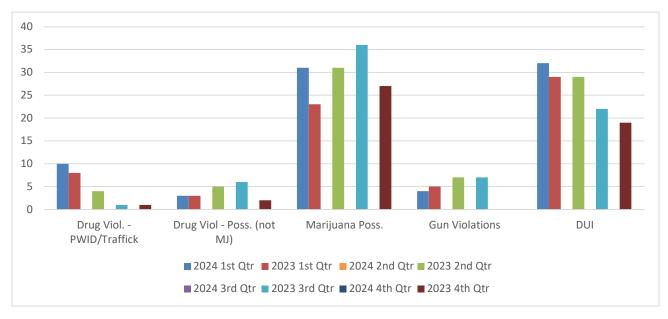


Sworn Vacancies – .05% (1 Police Officer)

Beach Service Officer Vacancies – 0 (Seasonal Position)

Non-Sworn Vacancies – 0

Drug, Gun, and DUI Charge Trend



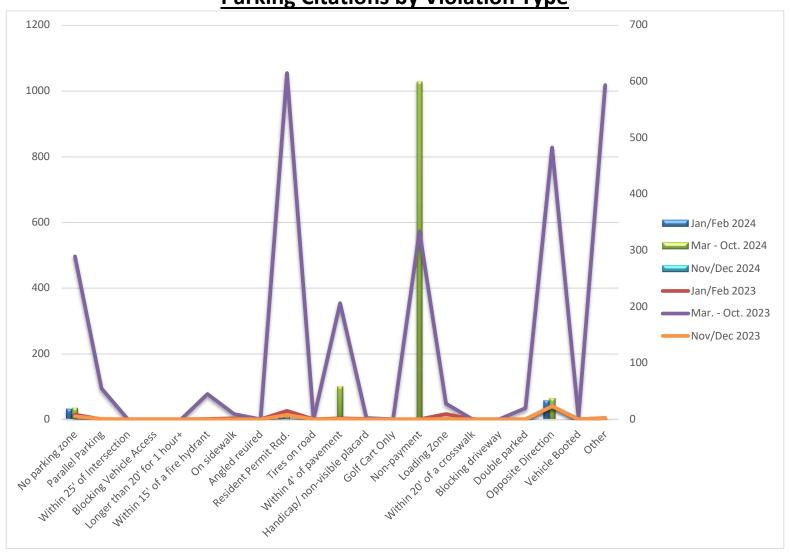




During March 2024, PCI Municipal Services issued: 734 citations and 939 warnings
The 2024 YTD total is 803 citations.

During March 2023, IOPPD issued: 150 citations The 2023 YTD total was 257 citations.

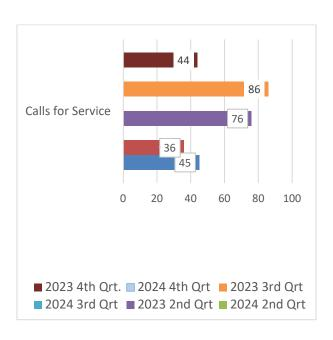
Parking Citations by Violation Type

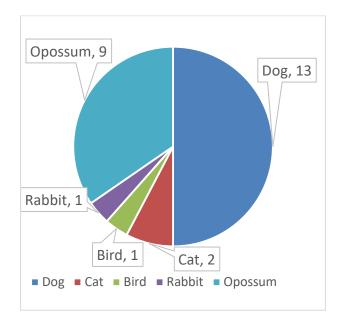


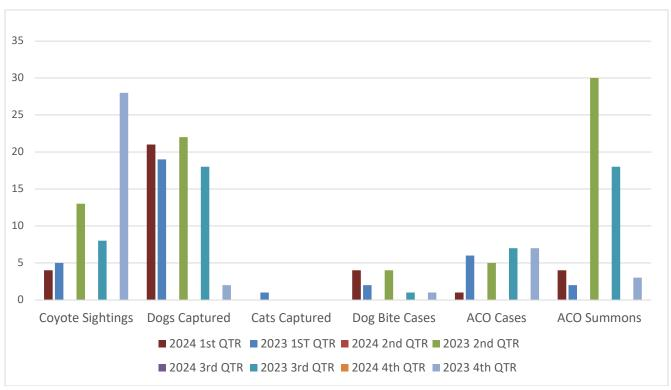




Animal Control Calls for Service









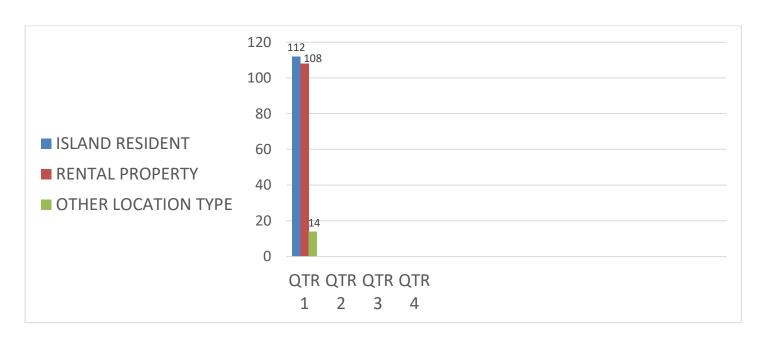


Livability Statistics

LIVABILITY COMPLAINTS	ISLAND RESIDENT	RENTAL PROPERTY	OTHER LOCATIONS	TOTAL COMPLAINTS
NOISE	8	15	3	26
FIREWORKS	0	0	0	0
UNKEMPT LOTS	0	0	0	0
RIGHT-OF-WAY OBSTRUCTION	8	4	6	18
BUSINESS LICENSE	3	0	0	3
OTHER RENTAL PROPERTY				
VIOLATIONS NOT LISTED	0	0	0	0
SHORT TERM RENTAL OCCUPANCY VIOLATIONS	0	0	0	0
SHORT TERM RENTAL VEHICLE			Ü	
LIMIT VIOLATIONS	0	0	0	0
ROLL CART VIOLATIONS	32	41	0	73
TOTAL	51	60	9	120
% BY CATEGORY	43%	50%	8%	

CITATIONS	WARNINGS	UNFOUNDED	COMPLAINT DISPOSITION
1	13	12	26
0	0	0	0
0	0	0	0
0	18	0	18
3	0	0	3
0	0	0	0
0	0	0	0
0	0	0	0
1	72	0	73
5	103	12	120
4%	86%	10%	

Livability Complaint by Property Type



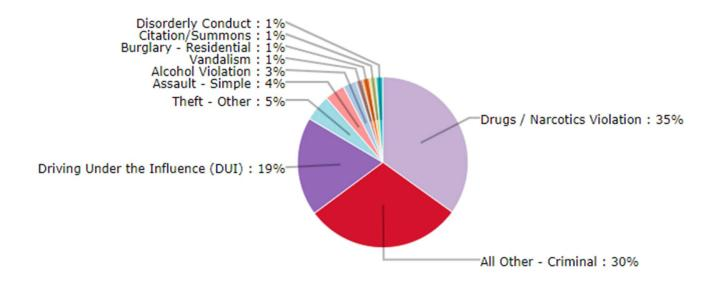
INCIDENT REPORT DENSITY/HEAT MAP MARCH 2024



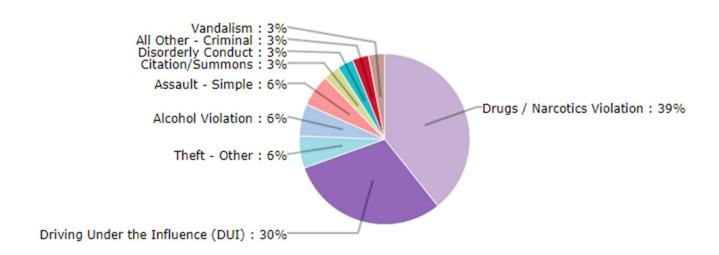




Reported Incident Crime Class Types

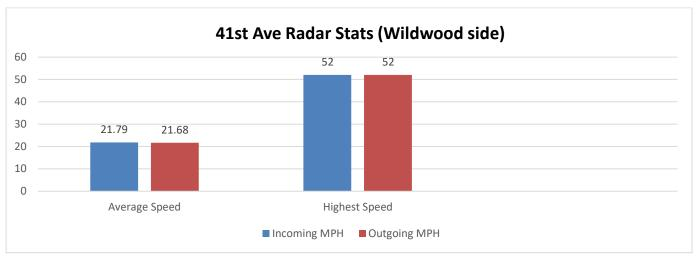


Reported Incident Crime Class Types (Red Area)





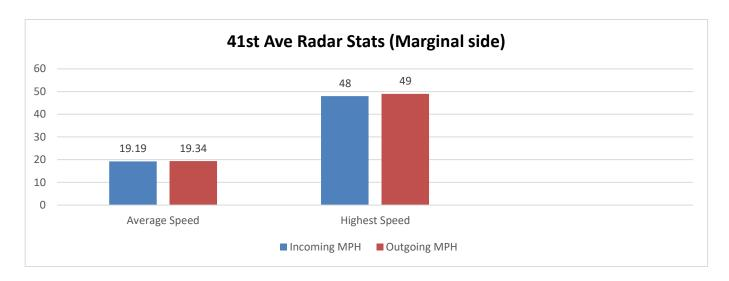




Total Incoming Vehicles – 26,632 Total Outgoing Vehicles – 26,538

Busiest day of the month: March 30, 2024

vehicles incoming – 1,066 vehicles outgoing – 1,184



Total Incoming Vehicles – 18,314 Total Outgoing Vehicles – 15,664

Busiest days of the month: March 30, 2024

vehicles incoming – 895 vehicles outgoing – 631